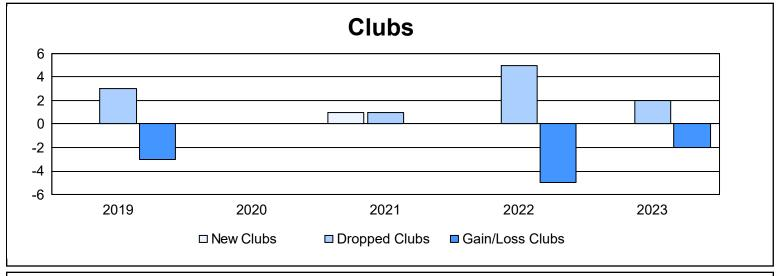
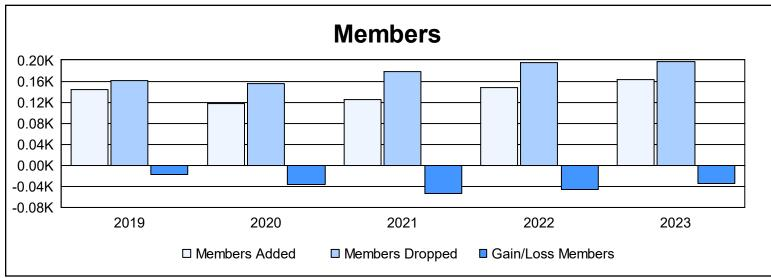
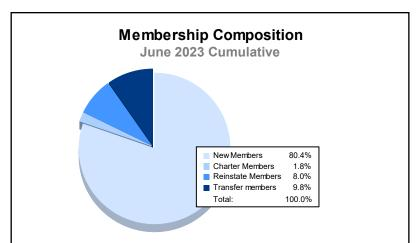
District 4 C2

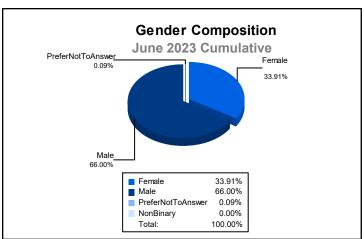
As of June 2023 Cumulative

Year	New Clubs	Dropped Clubs	Gain/ Loss Clubs	New Members	Charter Members	Reinstate Members	Transfer Members	Total Member Added	Total Members Dropped	Gain/ Loss Members
2018-2019	0	3	-3	127	0	10	7	144	161	-17
2019-2020	0	0	0	107	0	8	3	118	155	-37
2020-2021	1	1	0	96	17	10	2	125	178	-53
2021-2022	0	5	-5	132	2	12	2	148	195	-47
2022-2023	0	2	-2	131	3	13	16	163	197	-34
Average	0	2	-2	119	4	11	6	140	177	-38









MBR0065 Page 2 of 2 5/10/2024 0:27:00PM